



# SMARTCYCLE EXTREME

PHYSICAL LEARNING ARCADE SYSTEM



## NOTICE ABOUT EPILEPSY AND SEIZURES

#### PLEASE READ THIS NOTICE BEFORE YOU OR YOUR CHILD USE ANY VIDEO GAME

A very small portion of the population have a condition which may cause a momentary loss of consciousness when viewing certain kinds of flashing lights or patterns that are commonly present in our daily environment. This condition may cause seizures while watching some kinds of television pictures or playing certain video games. Players who have not had any previous seizures may nonetheless have an undetected epileptic condition. If you or anyone in your family has experienced symptoms linked to an epileptic condition (e.g. a seizure or loss of awareness), consult your physician before playing video games. We recommend that parents observe their children while they play video games. If you or your child experience any of the following symptoms such as dizziness, altered vision, eye or muscle twitching, involuntary movements, loss of awareness, disorientation or convulsions, DISCONTINUE USE IMMEDIATELY and consult your physician.

Additionally, please follow these precautions whenever playing a video game:

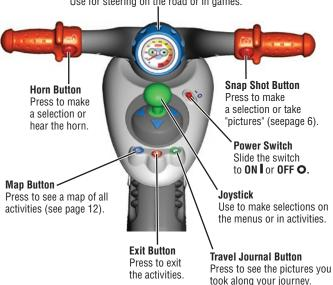
- Do not sit or stand too close to the television screen. Play as far back from the screen as possible.
- Do not play if you are tired or need sleep.
- · Always play in a well lit room.
- Be sure to take a 10-15 minute break every hour while playing.



#### CYCLE CONTROLS

#### Handlebar

Use for steering on the road or in games.



#### GETTING STARTED



- Please keep these instructions for future reference, as they contain important information.
- Insert the game cartridge into the socket in the side of the cycle. Push to be sure it's fully inserted.
- Turn your TV or VCR power ON.
- Slide the power switch on the cycle to ON I.
- To find the picture on your TV screen, set your TV's or DVD/VCR's mode selector to INPUT or VIDEO IN.

Note: You can use this Smart Cycle® software with any Smart Cycle® model. The Rumble Action feature is only available with the Smart Cycle® Extreme model.





- Use the joystick to choose the type of vehicle you'd like to "drive."
- Press a red handlebar button to make your selection.
- Repeat this process to choose the color, a hood ornament and horn sound for your vehicle.





- Use the joystick to choose to turn the rumble feature on or off.
- Press either handlebar button to make your selection.



#### Find the objects

- Pedal the cycle to move down the road. The faster you pedal the faster you go!
- · Use the handlebars to steer.
- Find all the objects shown in the upper left of the screen. Simply drive into them. Don't bump into the other objects.





#### Taking Snap Shots

Press the right handlebar button on to take snap shots in any activity.



#### Off Ramps

 Keep traveling down the road and go all the way around the course or head onto an off-ramp for other fun games and activities. Simply bear to the side of the road as you see one approaching.

**Hint:** If you miss your ramp, you can pedal in reverse to back up.





## Try to find Gary the Snail and learn about sea creatures.

- Use the joystick to choose one of the sea creatures on the screen.
   Press a red handlebar button to make your selection.
- Learn facts about the sea creature you chose and see if Gary the Sail is hiding behind it.
- When you're finished with this activity, press the exit button to return to the road. Pedal to the next activity.





- Use the joystick to move SpongeBob around the field. Listen for the number on the trash you need to collect.
- Score a point for every level you complete! Try to finish all nine levels.
- Don't get stung by the jellyfish or you lose a life.
- Lose all your lives and you'll have to start over.
- When you're finished with this activity, press the exit button to return to the road. Pedal to the next activity.



#### THE BIG RACE



### Pedal as fast as you can to the finish line!

 Use the joystick to choose 1 Player or 2 Player game. Press a red handlebar button to select the game.



#### 1 Player

 Pedal down the road as fast as you can to the finish line. Try to speed past the other characters. Get to the finish line first and you win!



#### 2 Player

- Each player takes a turn. Pedal down the road as fast as you can to the finish line. Look at your time.
- Now it's time for Player 2 to beat your time.
- The player with the fastest time wins.
- When you're finished with this activity, press the exit button (\*) to return to the road. Pedal to the next activity.







Karate Moves

### Help SpongeBob practice karate moves.

- Use the joystick to choose a karate move for SpongeBob to practice.
   Press a red handlebar button to make your selection.
- Listen to SpongeBob spell the word and then watch him practice the karate move.
- Select the arrows to see even more moves!
- Choose the glove to see a combination of moves!

## LETTERS FROM A SNAIL



#### Pop bubbles to complete words.

- Look at the word in the lower left corner of the screen.
- Use the joystick to move SpongeBob left and right. Then, press a red handlebar button to jump up and pop the letter bubble.
- When you spell a word, you score points! If you choose an incorrect letter you lose a life.
- When you spell all words correctly on one level, move up to the next level.
   The words are longer and the bubbles fly faster!







## Help SpongeBob collect his change.

- Use the joystick to move SpongeBob and collect coins. Get as many coins as you can before time runs out.
- Don't get pinched by Mr. Krabs or he will take your coins.
- Look at how many coins you collected in the lower right corner of the screen.
- · Collect bigger coins in every level!
- When you're finished with this activity, press the exit button to return to the road. Pedal to the next activity.



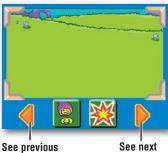


#### Watch SpongeBob reunite with Gary the Snail!

- Visit all the activities and unlock the bonus activity.
- Watch SpongeBob's emotional reunion with Gary the Snail!
- When you're finished with this activity, press the exit button to return to the road. Pedal to the next activity.



## TRAVEL JOURNAL



snap shot

snap shot

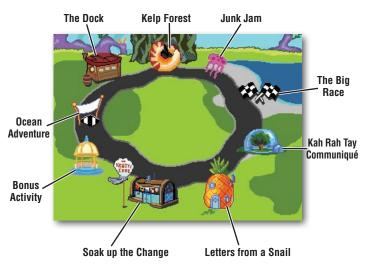
 Press the travel journal button . Then use the joystick and handlebar buttons to review and select a snap shot.



- Stamp Tool Erase
- Next, use the joystick and handlebar buttons to select the stamp tool to decorate your picture.
- · Choose a stamp with the joystick and handlebar buttons and place it on the snap shot.
- Select the erase button 🎇 to clear the screen and decorate another picture.







 You can travel down the road and head onto an off-ramp to access activities or simply press the map button to visit any of the activities around the course.



#### CARE

- Wipe with a clean cloth dampened with a mild soap and water solution.
   Do not immerse.
- This product has no consumer serviceable parts. Do not take this product apart.



 Protect the environment by not disposing of this product with household waste (2002/96/EC). Check your local authority for recycling advice and facilities (Europe only).



## CONSUMER INFORMATION VISIT US ON LINE AT WWW.SERVICE.FISHER-PRICE.COM

Call our Consumer Relations Department, toll-free at **1-800-432-5437**, 9 AM - 7 PM EST Monday through Friday and 11 AM - 5 PM EST Saturday. Hearing-impaired consumers using TTY/TDD equipment, please call 1-800-382-7470. Write to us at: Fisher-Price® Consumer Relations, 636 Girard Avenue, East Aurora, New York 14052.

GREAT BRITAIN: Mattel UK Ltd, Vanwall Business Park, Maidenhead SL6 4UB. Helpline: 01628 500303, www.service.mattel.com/uk

For countries outside the United States:

CANADA: Questions? 1-800-432-5437. Mattel Canada Inc., 6155 Freemont Blvd., Mississauga, Ontario L5R 3W2; www.service.mattel.com.

AUSTRALIA: Mattel Australia Pty. Ltd., 658 Church Street, Locked Bag #870, Richmond, Victoria 3121 Australia. Consumer Advisory Service 1300 135 312.

NEW ZEALAND: 16-18 William Pickering Drive, Albany 1331, Auckland.

ASIA: Mattel East Asia Ltd, Room 1106, South Tower, World Finance Centre, Harbour City, Tsimshatsui, HK, China.



Fisher-Price, Inc., a subsidiary of Mattel, Inc., East Aurora, NY 14052 U.S.A. ©2009 Mattel, Inc. All Rights Reserved. ® and ™ designate U.S. trademarks of Mattel, Inc., unless otherwise indicated.



# Stretch your mind with other software titles for your Smart Cycle<sup>®</sup>!

Each sold separately and subject to availability.









© 2009 Viacom International Inc. All Rights Reserved. Nickelodeon, SpongeBob SquarePants and all related titles, logos and characters are trademarks of Viacom International Inc. Created by Stephen Hillenburg.

Stopher Hillabary

www.bobthebuilder.com © 2009 HIT Entertainment Limited and Keith Chapman. All Rights Reserved. The Bob the Builder name and character, related characters and riveted logo are trademarks of HIT Entertainment Limited. Reg. U.S. & Tm. Off. and other countries. ©2009 HIT Entertainment Limited. HIT and the HIT logo are trademarks of HIT Entertainment Limited.



©2009 HIT Entertainment Limited. HIT and the HIT logo are trademarks of HIT Entertainment Limited.

HOT WHEELS and associated trademarks and trade dress are owned by, and used under license from Mattel, Inc.
© 2009 Mattel, Inc. All Rights Reserved.

Disney . Pixar elements @Disney . Pixar

www.fisher-price.com